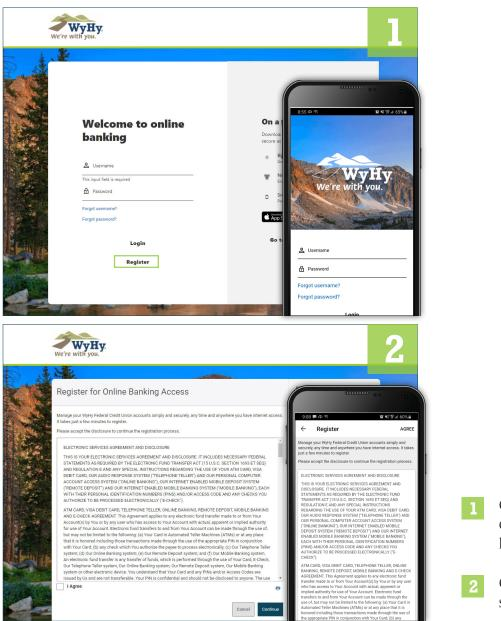
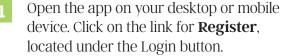


How Do I Sign Up for Digital Banking?

WYHY DIGITAL: ONLINE & MOBILE BANKING



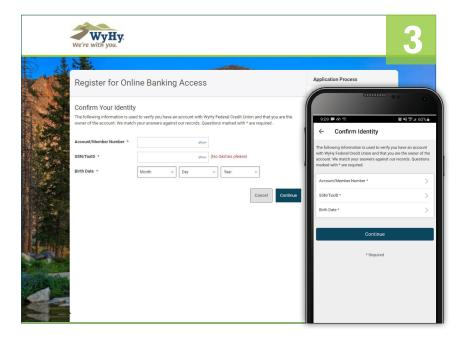


On the next screen, agree to the electronic services disclosure and click **Continue**.





WYHY DIGITAL: ONLINE & MOBILE BANKING



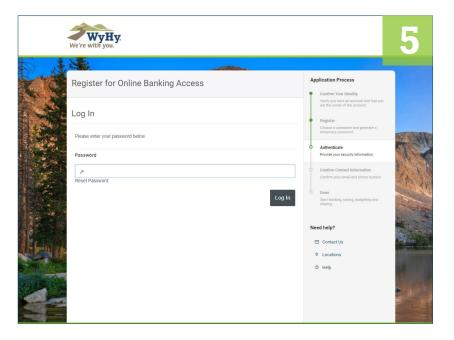
	We're with you.			4	
	Register for Online Banking Access		Application Process Confirm Your Identity Verify you have an account and that you		
	L Username	Choose a new username. It must be unique, between 8 and 20 characters in length, and alphanumeric.	Register Choose a username and generate a temporary password.		
		We will generate a temporary password for you. Where should we send it? EAAL SMS Win***S7@Gmail.Com (***) *****\$21 (***) *****\$21 Other	Authenticate Provide your security information. Confirm Contact Information Confirm Your enail and phone number. Done Start backing, serving, toutgeting and sharep.		
		Cancel Continue	Need help?		

- **3** Type in the accout number, account holder's social security number and birthdate. Click Continue.
- 4 Set your unique username, and select how you would like to receive your temporary password.





WYHY DIGITAL: ONLINE & MOBILE BANKING



	We're with you.		6			
	Register for Online Banking Access	Application Process				
	Password Change	Verify you have an account and that you are the owner of the account.				
	Please set a new password to continue with the registration process. Your password must be at least eight characters in length, contain at least one lowercase letter, at least one uppercase letter, and at least one number. Special characters are not required. Your last d passwords have been stored in history, so you will	Choose a username and generate a temporary password.	A 196			
	be unable to reuse any of those passwords at this time.	Provide your security information. Confirm Contact Information Confirm your email and phone number.	114			
	New Password	Done Start banking, saving, budgeting and sharing.	S. S.			
	Confirm Password	Need help?				
1 bin re		Contact Us	NAS T			
	Continue	 Locations Help 				

- Type in the accout number, account holder's social security number and birthdate. Click **Continue.**
- 6 Set your unique username, and select how you would like to receive your temporary password.

